Visual Story

Your visit to Durham Castle







Meet the Learning and **Engagement Team!**

There are 10 members of the Learning and Engagement Team. You won't be taught by everyone on the day of your visit - maybe 1 or 2 of us, depending how big your group is. This is a picture of everyone. Sometimes we have volunteers and work experience students with us as extra helpers. We are looking forward to meeting and working with



Jo



Caitlin

Michael







Erin

Emily



Charlotte

Arriving at Palace Green Library

Your coach is not able to bring you all the way to Palace Green, so you will have a short walk from where your coach drops you off, usually at Durham University Student Union.

You will have to walk over Kingsgate Bridge. Can you spot the cathedral?





At the end of the bridge are steps that lead up to Bow Lane.

You will then walk up Bow Lane and cross the road to...





...Dun Cow Lane. This leads up to Palace Green where you will see the cathedral and castle.





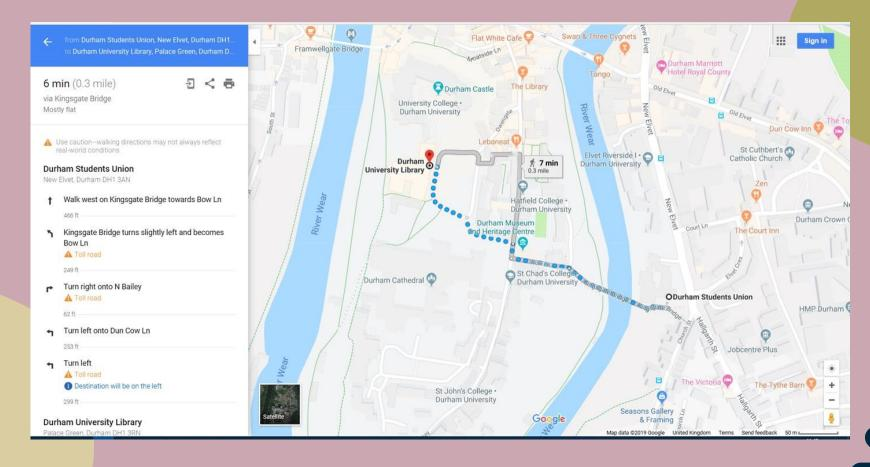
You will find Palace Green Library between the cathedral and the castle.







Finding your way...





We do not advise driving coaches up to Palace Green as the road is very narrow. If you need to park or be dropped off closer to Palace Green Library for accessibility, we can arrange parking for minibuses or cars on Palace Green.




Please do get in touch with your car registration number so we can arrange this for you. If you do not get in touch with us beforehand, you will be charged a congestion fee by Durham County Council for driving on to Palace Green and not be able to leave your vehicle parked there.

Welcome!

Inside you will need to walk up a few steps to the reception desk. There is a lift here if you need it.

It is not always possible to take photographs of the exhibits so it is always best to check with us first and we can guide you. If you do take photographs, please do not use a flash. You can draw or sketch as well.






All the staff here are really friendly, and if you have any questions they will be happy to help you.

Before you get to our classroom you will come to another small set of steps.

There is also a lift here if you need it.



Where to put your things?

When you arrive, we will take you to the Learning Centre door to line up...

...Inside you will see a blue trolley for you to put your bag on and hang up your coat.





Classroom

The Learning Centre is our big classroom. We do some of our teaching in this room and other parts of the day will be spent in the gallery.

There are also toilets in this room for you to use during the day.

When you first arrive, you will be asked to sit down so that we can say a proper hello to you and tell you about the day.



Accessibility







There is a male and a female toilet in the Learning Centre.



The lights in the toilets are bright. The lights don't come on until you go into the toilet cubicle, so don't worry if that takes a moment to happen.




There are stairs at various points in the building, and always a lift to use if you need it. The lifts can be a bit noisy to use.



There is an accessible toilet near the reception desk which we can guide you to if you need it.







Entering Durham Castle...

We will take you back out of the library doors. We enter the castle down a walkway, called the Barbican, which takes us through the Gatehouse and into the courtyard (or Bailey).

The Barbican is cobbled, so be careful as you walk so you don't trip.

As you walk around you may see some of the university students who live there during term time.

As we explore the castle, we will stop and talk with you about the different parts and its history.





The steps up to inside the castle from the Bailey do not have a handrail, so take your time and don't rush anyone in front of you. The kitchen is a busy room and can be a bit noisy.






The black staircase is very wonky! We need to be careful to use the handrail and go slowly.

has some very special seats (Misericords) which are over 500 years old, so we don't sit on those!







The Norman Chapel has low level lighting to protect it. It can take your eyes a few moments to adjust.

Lunchtime!



After washing your hands, you will have your lunch in the Learning Centre. If it is a sunny day and your teacher and class would like to, you can sit on the grass on Palace Green and have a picnic.

There will be a bin for you to put your rubbish in.

Fire alarm

The fire alarm is a loud siren noise. If you hear the fire alarm, we need you to line up quickly and quietly so we can lead you and your teachers out of one of the fire exits. We wait on the grassy area on Palace Green which you will see as you arrive at the beginning of your day.





Enjoy your visit!

If you or your teachers have any questions or concerns, do please get in touch with us and we will be very happy to answer them



4schools@durham.ac.uk



(0191) 334 2993/ 5695



dur.ac.uk/4schools dur.ac.uk/palace.green





We can't wait to meet you!



